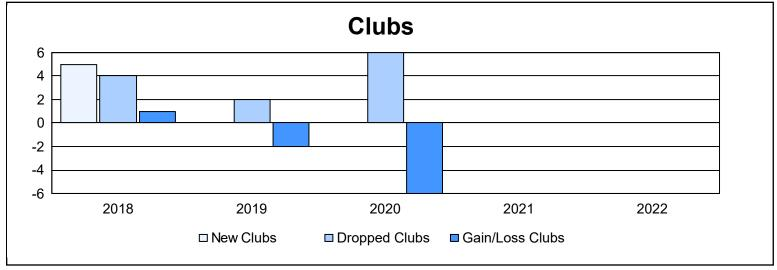
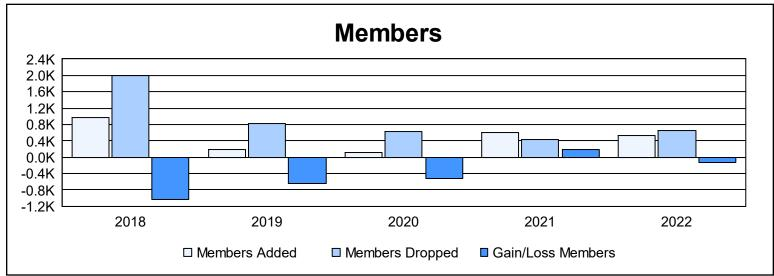
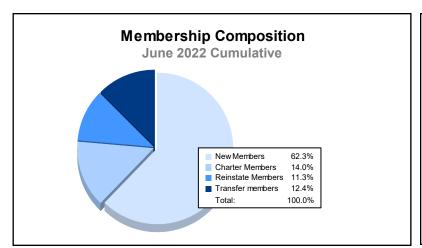
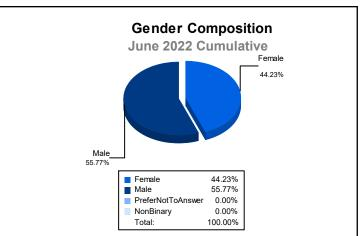
District 386 As of June 2022 Cumulative

| Year | New Clubs | Dropped Clubs | Gain/ Loss Clubs | New Members | Charter Members | Reinstate Members | Transfer Members | Total Member Added | Total Members Dropped | Gain/ Loss Members |
|-----------|--------------|------------------|------------------------|----------------|--------------------|----------------------|---------------------|--------------------------|-----------------------------|--------------------------|
| 2017-2018 | 5 | 4 | 1 | 619 | 252 | 63 | 25 | 959 | 2,001 | -1,042 |
| 2018-2019 | 0 | 2 | -2 | 128 | 31 | 3 | 21 | 183 | 822 | -639 |
| 2019-2020 | 0 | 6 | -6 | 0 | 60 | 43 | 11 | 114 | 631 | -517 |
| 2020-2021 | 0 | 0 | 0 | 477 | 54 | 26 | 58 | 615 | 431 | 184 |
| 2021-2022 | 0 | 0 | 0 | 326 | 73 | 59 | 65 | 523 | 655 | -132 |
| Average | 1 | 2 | -1 | 310 | 94 | 39 | 36 | 479 | 908 | -429 |









MBR0065 Page 2 of 2 9/12/2022 2:35:52PM